



AIRSPACE MODERNISATION AIRSPACE CHANGE PROPOSAL

STEP 2B INITIAL OPTIONS APPRAISAL

APPENDIX B

PBN ARRIVALS Version 2 Runway 09R - Part 11



Heathrow

Table of Contents

1.	Initial Options Appraisal - Runway 09R - Option I	3
2.	Initial Options Appraisal - Runway 09R - Option J	6
3.	Initial Options Appraisal - Runway 09R - Option K	9
4.	Initial Options Appraisal - Runway 09R - Option L	12
5.	Initial Options Appraisal - Runway 09R - Option M	15
6.	Initial Options Appraisal - Runway 09R - Option N	18
7.	Initial Options Appraisal - Runway 09R - Option O	21
8.	Initial Options Appraisal - Runway 09R - Option P	24

Revision History

Version	Date	Amendment	Author
1.0	28 th July 2023	Initial issue	Heathrow Airport Ltd
2.0	07 th June 2024	All option outcome statements amended following	Heathrow Airport Ltd
		the revision of the shortlisting methodology to	
		remove reference to AONB's and Richmond Park.	

All airspace design options in this document are subject to change throughout the airspace change process, as options are matured in detail and refined in accordance with safety requirements, design principles, appraisals and stakeholder engagement and consultation.

PBN Arrivals - RWY 09R Option I

Option Description

This option was developed to address DP4. This option assumes a single PBN arrival track used for all RWY09R arrivals capable of RNP-AR during the 0430-0600 period from LOGAN.



Communities – Noise impact on health & quality of life

Metric	Option Value	Difference to Baseline
Population above Partial LOAEL (daytime, LA _{eq} , 16h)	N/A	N/A
Population above Partial LOAEL (night-time, LA _{eq} , 8h)	32,600	+26,800
Population experiencing at least one event of N65 (daytime)	N/A	N/A
Population experiencing at least one event of N60 (night-time)	422,000	+422,000

Communities - Air Quality

As there is no change to track distribution below 1000ft, there is no effect on Air Quality from this option.

Wider Society - Greenhouse Gas Impact

Metric	Difference to Baseline
Track Miles of the routes used (nm)	-20

Wider Society - Tranquillity & Biodiversity

Metric	Option Value	Difference to Baseline
Total Area of AONBs/National Parks (NPs) overflown between 0-7000ft once a day on average (night-time)	0km²	No change
Total Area of AONBs/NPs overflown experiencing at least one event of N60 on average (night-time)	0km²	No change
Total Area of Richmond Park overflown between 0-7000ft at least once a day on average (night-time)	0km²	No change
Number of sites (RAMSAR, SAC, SPA, SSSI) overflown between 0- 1640ft which observe a potential change in location overflown	4	+4
Number of sites (RAMSAR, SAC, SPA, SSSI) overflown between 0-3000ft which observe a potential change in location overflown	4	+4

Wider Society - Capacity/Resilience

Arrival throughput not of concern 0430-0600. A single or multiple PBN route could handle the low number of arrivals in this period if required.

There is no distinguishing difference between any option regards arrival throughput. Any aircraft not RNP-AR equipped would have another PBN route to rely on.

Heathrow's capacity for this ACP is limited by the existing 480,000 movement cap.

General Aviation - Access

No additional CAS required.

Option would not facilitate the release of CAS.





General Aviation / Commercial Airlines – Economic impact from increased effective capacity

No economic effect expected on GA operations.

Arrival delay is not an issue during the 0430-0600 period. Use of PBN arrivals during this time would be for noise mitigation purposes only. PBN arrivals in this time will not affect delay performance. There is no distinguishing difference between any option regards arrival delay.

Commercial Airlines – Training costs

This option would require RNP-AR capability and approvals. This can come with significant costs for airlines, however, it is unknown at this time whether RNP-AR route options would be progressed in isolation i.e. without other arrival procedures being available. Should an RNP-AR arrival be mandatory, there may be additional costs for some operators. This will be quantified in Stage 3.

Airport/Air Navigation Service Provider (ANSP) – Infrastructure costs

Option may require re-location and/or addition of Noise Monitoring Terminals.

Airport/ANSP - Deployment costs

There will be considerable costs associated with deployment in terms of operational training and system upgrades which will be quantified in Stage 3. However, there is not expected to be any differences in these costs between the different options.

Safety

There are no IFP design issues identified with this option however, there are no RNP-AR arrivals published in the UK at this time. Therefore additional considerations may arise through the regulatory approval process.

Although new or revised safety assurances may be needed, an acceptable safety argument is envisaged to be achievable.

Interdependencies, Conflicts & Trade-Offs

Option not expected to interact with other airports' options.

General Aviation / Commercial Airlines – Fuel Burn

Change in Fuel Burn (compared to the Baseline annual - tonnes) Not able to quantify at this time, owing to uncertainty in new stack locations

Commercial Airlines - Other costs

None identified.

Airport/ANSP - Operational costs

This option is not anticipated to change airport nor ANSP operational costs. Heathrow will continue to require ILS and other ground based infrastructure even with the implementation of PBN arrival procedures.

Option may lead to a change in the number of properties eligible for the noise insulation scheme) which could lead to a change in operational costs for the airport.

Adherence to AMS

Supports the AMS through increased systemisation and meeting the Governments key environmental objectives by utilising PBN. The use of PBN arrivals has been appraised at this stage during periods where the landing rate is less critical. PBN arrivals in a system design might enable simplification, safety, efficiency and resilience enhancements and/or provide respite opportunities.

Outcome of PBN Arrival RWY09R Option I

Option I offers a reduction in track miles.


The option indicates an increase in the population experiencing at least one N60 (night) noise event and an increase in the number of biodiversity sites between 0-3000ft that may experience a change in location overflown. Critically, the option failed Test 1 of the shortlisting process as it increases the population above the Partial LOAEL by almost 5 times when compared to the Baseline.

OPTION DISCONTINUED





PBN Arrivals – RWY 09R Option I (Night)

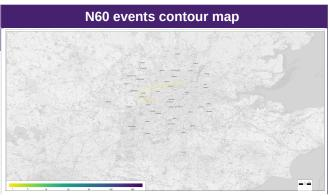




23:00 - 07:00

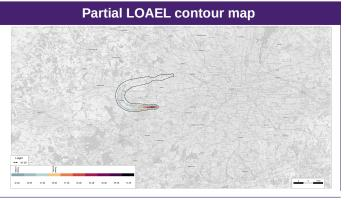
Aircraft Noise Events

Rate	Population experiencing noise events above N60 each day		
Raie	Baseline	Option I	
≥1	0	422,000	
≥ 5	0	0	
≥ 10	0	0	
≥ 20	0	0	
≥ 50	0	0	
≥ 100	0	0	
≥ 200	0	0	



Noise Exposures

		NOISE EX
Population count	Baseline	Option I
Estimated total population above 40 dB L _{Aeq,1.5h}	16,300	129,200
Total population within Partial LOAEL (>45 dB L _{Aeq,1.5h})	5,800	32,600



Change in Noise Exposure	Population experiencing at least 1 dB reduction within partial LOAEL or brought out of partial LOAEL	Population experiencing no change in noise exposure within partial LOAEL	Population experiencing at least 1 dB increase within partial LOAEL or brought into partial LOAEL
Partial LOAEL	1,900 (of which 900 brought out of Partial LOAEL by Option)	900	30,800 (of which 27,700 brought into Partial LOAEL by Option)





PBN Arrivals - RWY 09R Option J

Option Description

This option was developed to address DP4. This option assumes a single PBN arrival track used for all RWY09R arrivals during the 0430-0600 period from LOGAN.



Communities – Noise impact on health & quality of life

Metric	Option Value	Difference to Baseline
Population above Partial LOAEL (daytime, LA _{eq} , 16h)	N/A	N/A
Population above Partial LOAEL (night-time, LA _{eq} , 8h)	8,100	+2,300
Population experiencing at least one event of N65 (daytime)	N/A	N/A
Population experiencing at least one event of N60 (night-time)	105,000	+105,000

Communities - Air Quality

As there is no change to track distribution below 1000ft, there is no effect on Air Quality from this option.

Wider Society - Greenhouse Gas Impact

Metric	Difference to Baseline
Track Miles of the routes used (nm)	-9

Wider Society - Tranquillity & Biodiversity

Metric	Option Value	Difference to Baseline
Total Area of AONBs/National Parks (NPs) overflown between 0-7000ft once a day on average (night-time)	0km ²	No change
Total Area of AONBs/NPs overflown experiencing at least one event of N60 on average (night-time)	0km²	No change
Total Area of Richmond Park overflown between 0-7000ft at least once a day on average (night-time)	0km ²	No change
Number of sites (RAMSAR, SAC, SPA, SSSI) overflown between 0-1640ft which observe a potential change in location overflown	4	+4
Number of sites (RAMSAR, SAC, SPA, SSSI) overflown between 0-3000ft which observe a potential change in location overflown	8	+8

Wider Society - Capacity/Resilience

Arrival throughput not of concern 0430-0600. A single or multiple PBN route could handle the low number of arrivals in this period if required.

There is no distinguishing difference between any option regards arrival throughput. Any aircraft not RNP-AR equipped would have another PBN route to rely on.

Heathrow's capacity for this ACP is limited by the existing 480,000 movement cap.

General Aviation - Access

No additional CAS required.

Option would not facilitate the release of CAS.





General Aviation / Commercial Airlines – Economic impact from increased effective capacity

No economic effect expected on GA operations.

Arrival delay is not an issue during the 0430-0600 period. Use of PBN arrivals during this time would be for noise mitigation purposes only. PBN arrivals in this time will not affect delay performance. There is no distinguishing difference between any option regards arrival delay.

Commercial Airlines – Training costs

Option does not require any re-equipage or upgrade costs for airlines. No training costs required for airlines.

Airport/Air Navigation Service Provider (ANSP) – Infrastructure costs

Option may require re-location and/or addition of Noise Monitoring Terminals.

Airport/ANSP - Deployment costs

There will be considerable costs associated with deployment in terms of operational training and system upgrades which will be quantified in Stage 3. However, there is not expected to be any differences in these costs between the different options.

Safety

There are already PBN to ILS procedures in the UK. No IFP design issues are anticipated with this option.

Although new or revised safety assurances may be needed, an acceptable safety argument is envisaged to be achievable.

Interdependencies, Conflicts & Trade-Offs

Option not expected to interact with other airports' options.

General Aviation / Commercial Airlines – Fuel Burn

Change in Fuel Burn (compared to the Baseline annual - tonnes)

Not able to quantify at this time, owing to uncertainty in new stack locations

Commercial Airlines – Other costs

None identified.

Airport/ANSP - Operational costs

This option is not anticipated to change airport nor ANSP operational costs. Heathrow will continue to require ILS and other ground based infrastructure even with the implementation of PBN arrival procedures.

Option may lead to a change in the number of properties eligible for the noise insulation scheme) which could lead to a change in operational costs for the airport.

Adherence to AMS

Supports the AMS through increased systemisation and meeting the Governments key environmental objectives by utilising PBN. The use of PBN arrivals has been appraised at this stage during periods where the landing rate is less critical. PBN arrivals in a system design might enable simplification, safety, efficiency and resilience enhancements and/or provide respite opportunities.

Outcome of PBN Arrival RWY09R Option J

All 09R PBN arrivals perform worse than the Baseline for noise metrics, since this runway is not routinely used for arrivals today.

Options that perform relatively well (i.e. when compared with each other) have been retained for further development at Stage 3.





PBN Arrivals – RWY 09R Option J (Night)

Option J

340,700


0

0

0

0

0





23:00 - 07:00

A : 40 40 ft	Naice	Events

Data	Population experiencing noise events above N60 each day		
Rate	Baseline	Option J	
≥1	0	105,000	
≥ 5	0	0	
≥ 10	0	0	
≥ 20	0	0	
≥ 50	0	0	
≥ 100	0	0	
≥ 200	0	0	

Population Overflown

Baseline

0

0

0

0

0

Rate

≥ 1

≥ 5


≥ 10

≥ 20

≥ 50

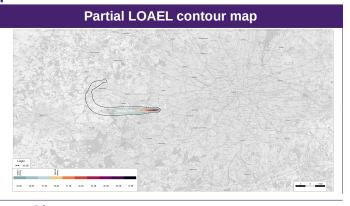
≥ 100

≥ 200




Noise Exposures

		NOISC EX
Population count	Baseline	Option J
Estimated total population above 40 dB L _{Aeq,1.5h}	16,300	53,800
Total population within Partial LOAEL (>45 dB L _{Aeq,1.5h})	5,800	8,100



Change in Noise Exposure	Population experiencing at least 1 dB reduction within partial LOAEL or brought out of partial LOAEL	Population experiencing no change in noise exposure within partial LOAEL	Population experiencing at least 1 dB increase within partial LOAEL or brought into partial LOAEL
Partial LOAEL	(of which 0 brought out of Partial LOAEL by Option)	0	8,100 (of which 2,300 brought into Partial LOAEL by Option)





PBN Arrivals - RWY 09R Option K

Option Description

This option was developed to address DP4. This option assumes a single PBN arrival track used for all RWY09R arrivals capable of RNP-AR during the 0430-0600 period from TOBID.



Communities – Noise impact on health & quality of life

Metric	Option Value	Difference to Baseline
Population above Partial LOAEL (daytime, LA _{eq} , 16h)	N/A	N/A
Population above Partial LOAEL (night-time, LA _{eq} , 8h)	26,400	+20,600
Population experiencing at least one event of N65 (daytime)	N/A	N/A
Population experiencing at least one event of N60 (night-time)	133,100	+133,100

Communities - Air Quality

As there is no change to track distribution below 1000ft, there is no effect on Air Quality from this option.

Wider Society - Greenhouse Gas Impact

Metric	Difference to Baseline
Track Miles of the routes used (nm)	-17

Wider Society - Tranquillity & Biodiversity

made decision maniquinity a Distance only				
Metric	Option Value	Difference to Baseline		
Total Area of AONBs/National Parks (NPs) overflown between 0-7000ft once a day on average (night-time)	31km ²	+31km ²		
Total Area of AONBs/NPs overflown experiencing at least one event of N60 on average (night-time)	31km ²	+31km ²		
Total Area of Richmond Park overflown between 0-7000ft at least once a day on average (night-time)	0km²	No change		
Number of sites (RAMSAR, SAC, SPA, SSSI) overflown between 0- 1640ft which observe a potential change in location overflown	4	+4		
Number of sites (RAMSAR, SAC, SPA, SSSI) overflown between 0-3000ft which observe a potential change in location overflown	4	+4		

Wider Society - Capacity/Resilience

Arrival throughput not of concern 0430-0600. A single or multiple PBN route could handle the low number of arrivals in this period if required.

There is no distinguishing difference between any option regards arrival throughput. Any aircraft not RNP-AR equipped would have another PBN route to rely on.

Heathrow's capacity for this ACP is limited by the existing 480,000 movement cap.

General Aviation - Access

No additional CAS required.

Option would not facilitate the release of CAS.





General Aviation / Commercial Airlines – Economic impact from increased effective capacity

No economic effect expected on GA operations.

Arrival delay is not an issue during the 0430-0600 period. Use of PBN arrivals during this time would be for noise mitigation purposes only. PBN arrivals in this time will not affect delay performance. There is no distinguishing difference between any option regards arrival delay.

Commercial Airlines – Training costs

This option would require RNP-AR capability and approvals. This can come with significant costs for airlines, however, it is unknown at this time whether RNP-AR route options would be progressed in isolation i.e. without other arrival procedures being available. Should an RNP-AR arrival be mandatory, there may be additional costs for some operators. This will be quantified in Stage 3.

Airport/Air Navigation Service Provider (ANSP) – Infrastructure costs

Option may require re-location and/or addition of Noise Monitoring Terminals.

Airport/ANSP - Deployment costs

There will be considerable costs associated with deployment in terms of operational training and system upgrades which will be quantified in Stage 3. However, there is not expected to be any differences in these costs between the different options.

Safety

There are no IFP design issues identified with this option however, there are no RNP-AR arrivals published in the UK at this time. Therefore additional considerations may arise through the regulatory approval process.

Although new or revised safety assurances may be needed, an acceptable safety argument is envisaged to be achievable.

Interdependencies, Conflicts & Trade-Offs

Option may result in conflicts/interdependencies with Luton's options.

General Aviation / Commercial Airlines – Fuel Burn

Change in Fuel Burn (compared to the Baseline annual - tonnes) Not able to quantify at this time, owing to uncertainty in new stack locations

Commercial Airlines - Other costs

None identified.

Airport/ANSP - Operational costs

This option is not anticipated to change airport nor ANSP operational costs. Heathrow will continue to require ILS and other ground based infrastructure even with the implementation of PBN arrival procedures.

Option may lead to a change in the number of properties eligible for the noise insulation scheme) which could lead to a change in operational costs for the airport.

Adherence to AMS

Supports the AMS through increased systemisation and meeting the Governments key environmental objectives by utilising PBN. The use of PBN arrivals has been appraised at this stage during periods where the landing rate is less critical. PBN arrivals in a system design might enable simplification, safety, efficiency and resilience enhancements and/or provide respite opportunities.

Outcome of PBN Arrival RWY09R Option K

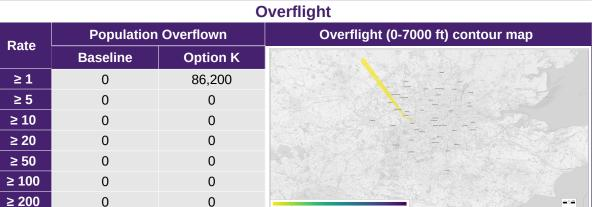
Option K offers a reduction in track miles. However, the option also indicates an increase in the population experiencing at least one N60 (night) noise event. There are increases in the number of biodiversity sites between 0-3000ft that may experience a change in location overflown. Critically, the option failed Test 1 of the shortlisting process, as it increases the population above the Partial LOAEL by over 3 times when compared to the Baseline.

OPTION DISCONTINUED





PBN Arrivals – RWY 09R Option K (Night)






23:00 - 07:00

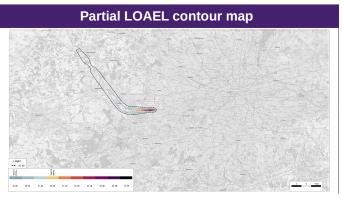
Aircraft Noise Events

Data	Population experiencing noise events above N60 each day		
Rate	Baseline	Option K	
≥1	0	133,100	
≥ 5	0	0	
≥ 10	0	0	
≥ 20	0	0	
≥ 50	0	0	
≥ 100	0	0	
≥ 200	0	0	



Noise Exposures

		INDISC EX
Population count	Baseline	Option K
Estimated total population above 40 dB L _{Aeq,1.5h}	16,300	93,700
Total population within Partial LOAEL (>45 dB L _{Aeq,1.5h})	5,800	26,400



Change in Noise Exposure	Population experiencing at least 1 dB reduction within partial LOAEL or brought out of partial LOAEL	Population experiencing no change in noise exposure within partial LOAEL	Population experiencing at least 1 dB increase within partial LOAEL or brought into partial LOAEL
Partial LOAEL	1,900 (of which 900 brought out of Partial LOAEL by Option)	900	24,600 (of which 21,500 brought into Partial LOAEL by Option)







PBN Arrivals - RWY 09R Option L

Option Description

This option was developed to address DP4. This option assumes a single PBN arrival track used for all RWY09R arrivals during the 0430-0600 period from TOBID.



Communities – Noise impact on health & quality of life

Metric	Option Value	Difference to Baseline
Population above Partial LOAEL (daytime, LA _{eq} , 16h)	N/A	N/A
Population above Partial LOAEL (night-time, LA _{eq} , 8h)	8,100	+2,300
Population experiencing at least one event of N65 (daytime)	N/A	N/A
Population experiencing at least one event of N60 (night-time)	45,000	+45,000

Communities - Air Quality

As there is no change to track distribution below 1000ft, there is no effect on Air Quality from this option.

Wider Society - Greenhouse Gas Impact

	<u>'</u>
Metric	Difference to Baseline
Track Miles of the routes used (nm)	-14

Wider Society - Tranquillity & Biodiversity

Metric	Option Value	Difference to Baseline
Total Area of AONBs/National Parks (NPs) overflown between 0-7000ft once a day on average (night-time)	41km ²	+41km²
Total Area of AONBs/NPs overflown experiencing at least one event of N60 on average (night-time)	42km²	+42km²
Total Area of Richmond Park overflown between 0-7000ft at least once a day on average (night-time)	0km²	No change
Number of sites (RAMSAR, SAC, SPA, SSSI) overflown between 0-1640ft which observe a potential change in location overflown	4	+4
Number of sites (RAMSAR, SAC, SPA, SSSI) overflown between 0-3000ft which observe a potential change in location overflown	8	+8

Wider Society - Capacity/Resilience

Arrival throughput not of concern 0430-0600. A single or multiple PBN route could handle the low number of arrivals in this period if required.

There is no distinguishing difference between any option regards arrival throughput. Any aircraft not RNP-AR equipped would have another PBN route to rely on.

Heathrow's capacity for this ACP is limited by the existing 480,000 movement cap.

General Aviation - Access

No additional CAS required.

Option would not facilitate the release of CAS.





General Aviation / Commercial Airlines – Economic impact from increased effective capacity

No economic effect expected on GA operations.

Arrival delay is not an issue during the 0430-0600 period. Use of PBN arrivals during this time would be for noise mitigation purposes only. PBN arrivals in this time will not affect delay performance. There is no distinguishing difference between any option regards arrival delay.

Commercial Airlines – Training costs

Option does not require any re-equipage or upgrade costs for airlines. No training costs required for airlines.

Airport/Air Navigation Service Provider (ANSP) – Infrastructure costs

Option may require re-location and/or addition of Noise Monitoring Terminals.

Airport/ANSP - Deployment costs

There will be considerable costs associated with deployment in terms of operational training and system upgrades which will be quantified in Stage 3. However, there is not expected to be any differences in these costs between the different options.

Safety

There are already PBN to ILS procedures in the UK. No IFP design issues are anticipated with this option.

Although new or revised safety assurances may be needed, an acceptable safety argument is envisaged to be achievable.

Interdependencies, Conflicts & Trade-Offs

Option may result in conflicts/interdependencies with Luton's options.

General Aviation / Commercial Airlines – Fuel Burn

Change in Fuel Burn (compared to the Baseline annual - tonnes) Not able to quantify at this time, owing to uncertainty in new stack locations

Commercial Airlines - Other costs

None identified.

Airport/ANSP - Operational costs

This option is not anticipated to change airport nor ANSP operational costs. Heathrow will continue to require ILS and other ground based infrastructure even with the implementation of PBN arrival procedures.

Option may lead to a change in the number of properties eligible for the noise insulation scheme) which could lead to a change in operational costs for the airport.

Adherence to AMS

Supports the AMS through increased systemisation and meeting the Governments key environmental objectives by utilising PBN. The use of PBN arrivals has been appraised at this stage during periods where the landing rate is less critical. PBN arrivals in a system design might enable simplification, safety, efficiency and resilience enhancements and/or provide respite opportunities.

Outcome of PBN Arrival RWY09R Option L

All 09R PBN arrivals perform worse than the Baseline for noise metrics, since this runway is not routinely used for arrivals today.

Options that perform relatively well (i.e. when compared with each other) have been retained for further development at Stage 3.





PBN Arrivals – RWY 09R Option L (Night)

Option L

20.300

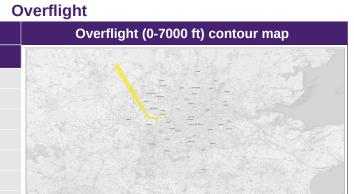
0

0

0

0

0





23:00 - 07:00

		B. I I	
ΔΙ	Ircratt	NICLE	Events
\neg	пскин	140136	

Rate	Population experiencing noise events above N60 each day			
Raie	Baseline	Option L		
≥1	0 45,000			
≥ 5	0	0		
≥ 10	0	0		
≥ 20	0	0		
≥ 50	0	0		
≥ 100	0	0		
≥ 200	0 0			

Population Overflown

Baseline

0

0

0

0

Rate

≥ 1

≥ 5

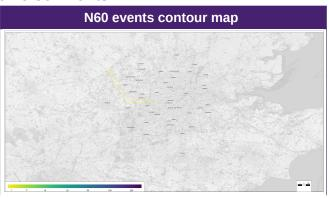
≥ 10

≥ 20

≥ 50

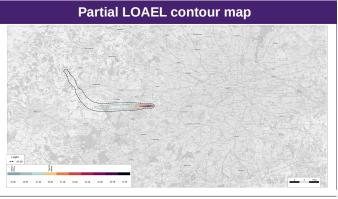
≥ 100

≥ 200



noise Exp	osures
-----------	--------

		MOISE EX
Population count	Baseline	Option L
Estimated total population above 40 dB L _{Aeq,1.5h}	16,300	28,300
Total population within Partial LOAEL (>45 dB L _{Aeq,1.5h})	5,800	8,100



Change in Noise Exposure	Population experiencing at least 1 dB reduction within partial LOAEL or brought out of partial LOAEL	Population experiencing no change in noise exposure within partial LOAEL	Population experiencing at least 1 dB increase within partial LOAEL or brought into partial LOAEL
Partial LOAEL	0 (of which 0 brought out of Partial LOAEL by Option)	0	8,100 (of which 2,300 brought into Partial LOAEL by Option)







PBN Arrivals - RWY 09R Option M

Option Description

This option was developed to address DP9. This option assumes a single PBN arrival track used for all RWY09R arrivals during the 0430-0600 period from ALESO, BEDEK, TOBID, LOGAN & BEGTO.



Communities – Noise impact on health & quality of life

Metric	Option Value	Difference to Baseline
Population above Partial LOAEL (daytime, LA _{eq} , 16h)	N/A	N/A
Population above Partial LOAEL (night-time, LA _{eq} , 8h)	8,100	+2,300
Population experiencing at least one event of N65 (daytime)	N/A	N/A
Population experiencing at least one event of N60 (night-time)	65,500	+65,500

Communities - Air Quality

As there is no change to track distribution below 1000ft, there is no effect on Air Quality from this option.

Wider Society - Greenhouse Gas Impact

Metric	Difference to Baseline
Track Miles of the routes used (nm)	+33

Wider Society - Tranquillity & Biodiversity

Metric	Option Value	Difference to Baseline
Total Area of AONBs/National Parks (NPs) overflown between 0-7000ft once a day on average (night-time)	16km ²	+16km²
Total Area of AONBs/NPs overflown experiencing at least one event of N60 on average (night-time)	13km²	+13km ²
Total Area of Richmond Park overflown between 0-7000ft at least once a day on average (night-time)	0km²	No change
Number of sites (RAMSAR, SAC, SPA, SSSI) overflown between 0-1640ft which observe a potential change in location overflown	4	+4
Number of sites (RAMSAR, SAC, SPA, SSSI) overflown between 0-3000ft which observe a potential change in location overflown	8	+8

Wider Society - Capacity/Resilience

Arrival throughput not of concern 0430-0600. A single or multiple PBN route could handle the low number of arrivals in this period if required.

There is no distinguishing difference between any option regards arrival throughput. Any aircraft not RNP-AR equipped would have another PBN route to rely on.

Heathrow's capacity for this ACP is limited by the existing 480,000 movement cap.

General Aviation - Access

No additional CAS required.

Option would not facilitate the release of CAS.





General Aviation / Commercial Airlines – Economic impact from increased effective capacity

No economic effect expected on GA operations.

Arrival delay is not an issue during the 0430-0600 period. Use of PBN arrivals during this time would be for noise mitigation purposes only. PBN arrivals in this time will not affect delay performance. There is no distinguishing difference between any option regards arrival delay.

Commercial Airlines – Training costs

Option does not require any re-equipage or upgrade costs for airlines. No training costs required for airlines.

Airport/Air Navigation Service Provider (ANSP) – Infrastructure costs

Option may require re-location and/or addition of Noise Monitoring Terminals.

Airport/ANSP - Deployment costs

There will be considerable costs associated with deployment in terms of operational training and system upgrades which will be quantified in Stage 3. However, there is not expected to be any differences in these costs between the different options.

Safety

There are already PBN to ILS procedures in the UK. No IFP design issues are anticipated with this option.

Although new or revised safety assurances may be needed, an acceptable safety argument is envisaged to be achievable.

Interdependencies, Conflicts & Trade-Offs

Option not expected to interact with other airports' options.

General Aviation / Commercial Airlines – Fuel Burn

Change in Fuel Burn (compared to the Baseline annual - tonnes)

Not able to quantify at this time, owing to uncertainty in new stack locations

Commercial Airlines - Other costs

None identified.

Airport/ANSP - Operational costs

This option is not anticipated to change airport nor ANSP operational costs. Heathrow will continue to require ILS and other ground based infrastructure even with the implementation of PBN arrival procedures.

Option may lead to a change in the number of properties eligible for the noise insulation scheme) which could lead to a change in operational costs for the airport.

Adherence to AMS

Supports the AMS through increased systemisation and meeting the Governments key environmental objectives by utilising PBN. The use of PBN arrivals has been appraised at this stage during periods where the landing rate is less critical. PBN arrivals in a system design might enable simplification, safety, efficiency and resilience enhancements and/or provide respite opportunities.

Outcome of PBN Arrival RWY09R Option M

All 09R PBN arrivals perform worse than the Baseline for noise metrics, since this runway is not routinely used for arrivals today.

Options that perform relatively well (i.e. when compared with each other) have been retained for further development at Stage 3.





PBN Arrivals – RWY 09R Option M (Night)

Option M

28.600

0

0

0

0

0





23:00 - 07:00

Λi	craf	t Nic	vico	Eve	nte
AII	CHAL	1 1/1/	1186		21115

Rate	Population experiencing noise events above N60 each day			
Rale	Baseline	Option M		
≥1	0	65,500		
≥ 5	0	0		
≥ 10	0	0		
≥ 20	0 0			
≥ 50	0	0		
≥ 100	0	0		
≥ 200	0	0		

Population Overflown

Baseline

0

0

0

0

0

Rate

≥ 1

≥ 5


≥ 10

≥ 20

≥ 50

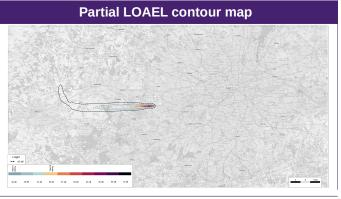
≥ 100

≥ 200




Noise Exposures

		NOISC EX
Population count	Baseline	Option M
Estimated total population above 40 dB L _{Aeq,1.5h}	16,300	27,400
Total population within Partial LOAEL (>45 dB L _{Aeq,1.5h})	5,800	8,100



Change in Noise Exposure	Population experiencing at least 1 dB reduction within partial LOAEL or brought out of partial LOAEL	Population experiencing no change in noise exposure within partial LOAEL	Population experiencing at least 1 dB increase within partial LOAEL or brought into partial LOAEL
Partial LOAEL	(of which 0 brought out of Partial LOAEL by Option)	0	8,100 (of which 2,300 brought into Partial LOAEL by Option)







PBN Arrivals - RWY 09R Option N

Option Description

This option was developed to address DP10. This option assumes a single PBN arrival track used for all RWY09R arrivals during the 0430-0600 period from BEDEK, TOBID, LOGAN & BEGTO.



Communities – Noise impact on health & quality of life

Metric	Option Value	Difference to Baseline
Population above Partial LOAEL (daytime, LA _{eq} , 16h)	N/A	N/A
Population above Partial LOAEL (night-time, LA _{eq} , 8h)	8,100	+2,300
Population experiencing at least one event of N65 (daytime)	N/A	N/A
Population experiencing at least one event of N60 (night-time)	36,300	+36,300

Communities - Air Quality

As there is no change to track distribution below 1000ft, there is no effect on Air Quality from this option.

Wider Society - Greenhouse Gas Impact

Metric	Difference to Baseline
Track Miles of the routes used (nm)	+20

Wider Society - Tranquillity & Biodiversity

Trade decisty Transparintly a Dioast or only			
Metric	Option Value	Difference to Baseline	
Total Area of AONBs/National Parks (NPs) overflown between 0-7000ft once a day on average (night-time)	28km ²	+28km ²	
Total Area of AONBs/NPs overflown experiencing at least one event of N60 on average (night-time)	35km ²	+35km ²	
Total Area of Richmond Park overflown between 0-7000ft at least once a day on average (night-time)	0km ²	No change	
Number of sites (RAMSAR, SAC, SPA, SSSI) overflown between 0-1640ft which observe a potential change in location overflown	4	+4	
Number of sites (RAMSAR, SAC, SPA, SSSI) overflown between 0-3000ft which observe a potential change in location overflown	8	+8	

Wider Society - Capacity/Resilience

Arrival throughput not of concern 0430-0600. A single or multiple PBN route could handle the low number of arrivals in this period if required.

There is no distinguishing difference between any option regards arrival throughput. Any aircraft not RNP-AR equipped would have another PBN route to rely on.

Heathrow's capacity for this ACP is limited by the existing 480,000 movement cap.

General Aviation - Access

No additional CAS required.

Option would not facilitate the release of CAS.





General Aviation / Commercial Airlines – Economic impact from increased effective capacity

No economic effect expected on GA operations.

Arrival delay is not an issue during the 0430-0600 period. Use of PBN arrivals during this time would be for noise mitigation purposes only. PBN arrivals in this time will not affect delay performance. There is no distinguishing difference between any option regards arrival delay.

Commercial Airlines – Training costs

Option does not require any re-equipage or upgrade costs for airlines. No training costs required for airlines.

Airport/Air Navigation Service Provider (ANSP) – Infrastructure costs

Option may require re-location and/or addition of Noise Monitoring Terminals.

Airport/ANSP - Deployment costs

There will be considerable costs associated with deployment in terms of operational training and system upgrades which will be quantified in Stage 3. However, there is not expected to be any differences in these costs between the different options.

Safety

There are already PBN to ILS procedures in the UK. No IFP design issues are anticipated with this option.

Although new or revised safety assurances may be needed, an acceptable safety argument is envisaged to be achievable.

Interdependencies, Conflicts & Trade-Offs

Option not expected to interact with other airports' options.

General Aviation / Commercial Airlines – Fuel Burn

Change in Fuel Burn (compared to the Baseline annual - tonnes)

Not able to quantify at this time, owing to uncertainty in new stack locations

Commercial Airlines – Other costs

None identified.

Airport/ANSP - Operational costs

This option is not anticipated to change airport nor ANSP operational costs. Heathrow will continue to require ILS and other ground based infrastructure even with the implementation of PBN arrival procedures.

Option may lead to a change in the number of properties eligible for the noise insulation scheme) which could lead to a change in operational costs for the airport.

Adherence to AMS

Supports the AMS through increased systemisation and meeting the Governments key environmental objectives by utilising PBN. The use of PBN arrivals has been appraised at this stage during periods where the landing rate is less critical. PBN arrivals in a system design might enable simplification, safety, efficiency and resilience enhancements and/or provide respite opportunities.

Outcome of PBN Arrival RWY09R Option N

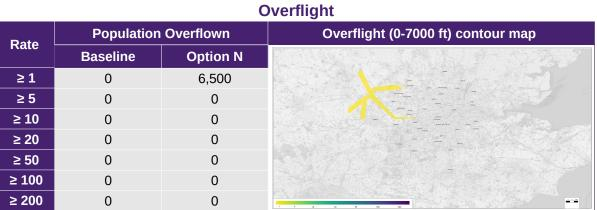
All 09R PBN arrivals perform worse than the Baseline for noise metrics, since this runway is not routinely used for arrivals today.

Options that perform relatively well (i.e. when compared with each other) have been retained for further development at Stage 3.





PBN Arrivals – RWY 09R Option N (Night)






23:00 - 07:00

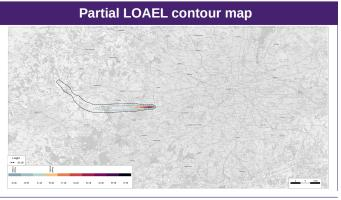
4.4			
Aircra	tt Nc	NISE	Events

Rate	Population experiencing noise events al N60 each day		
Raie	Baseline	Option N	
≥1	0	36,300	
≥ 5	0	0	
≥ 10	0	0	
≥ 20	0	0	
≥ 50	0	0	
≥ 100	0	0	
≥ 200	0	0	



No	ise	Ex	po	Sι	ires
----	-----	----	----	----	------

		MOISE EX
Population count	Baseline	Option N
Estimated total population above 40 dB L _{Aeq,1.5h}	16,300	24,100
Total population within Partial LOAEL (>45 dB L _{Aeq,1.5h})	5,800	8,100



Noise Exposure Change	Noise	Exposure	e Change
------------------------------	--------------	-----------------	----------

Change in Noise Exposure	Population experiencing at least 1 dB reduction within partial LOAEL or brought out of partial LOAEL	Population experiencing no change in noise exposure within partial LOAEL	Population experiencing at least 1 dB increase within partial LOAEL or brought into partial LOAEL
Partial LOAEL	(of which 0 brought out of Partial LOAEL by Option)	0	8,100 (of which 2,300 brought into Partial LOAEL by Option)







PBN Arrivals - RWY 09R Option O

Option Description

This option was developed to address DP10. This option assumes a single PBN arrival track used for all RWY09R arrivals during the 0430-0600 period from ALESO.



Communities – Noise impact on health & quality of life

Metric	Option Value	Difference to Baseline
Population above Partial LOAEL (daytime, LA _{eq} , 16h)	N/A	N/A
Population above Partial LOAEL (night-time, LA _{eq} , 8h)	8,100	+2,300
Population experiencing at least one event of N65 (daytime)	N/A	N/A
Population experiencing at least one event of N60 (night-time)	51,300	+51,300

Communities - Air Quality

As there is no change to track distribution below 1000ft, there is no effect on Air Quality from this option.

Wider Society - Greenhouse Gas Impact

Metric	Difference to Baseline
Track Miles of the routes used (nm)	+12

Wider Society - Tranquillity & Biodiversity

riaci ecoloty rianiquinity of Electroscity			
Metric	Option Value	Difference to Baseline	
Total Area of AONBs/National Parks (NPs) overflown between 0-7000ft once a day on average (night-time)	55km ²	+55km ²	
Total Area of AONBs/NPs overflown experiencing at least one event of N60 on average (night-time)	38km²	+38km²	
Total Area of Richmond Park overflown between 0-7000ft at least once a day on average (night-time)	0km²	No change	
Number of sites (RAMSAR, SAC, SPA, SSSI) overflown between 0-1640ft which observe a potential change in location overflown	0	No change	
Number of sites (RAMSAR, SAC, SPA, SSSI) overflown between 0-3000ft which observe a potential change in location overflown	2	+2	

Wider Society - Capacity/Resilience

Arrival throughput not of concern 0430-0600. A single or multiple PBN route could handle the low number of arrivals in this period if required.

There is no distinguishing difference between any option regards arrival throughput. Any aircraft not RNP-AR equipped would have another PBN route to rely on.

Heathrow's capacity for this ACP is limited by the existing 480,000 movement cap.

General Aviation - Access

No additional CAS required.

Option would not facilitate the release of CAS.





General Aviation / Commercial Airlines – Economic impact from increased effective capacity

No economic effect expected on GA operations.

Arrival delay is not an issue during the 0430-0600 period. Use of PBN arrivals during this time would be for noise mitigation purposes only. PBN arrivals in this time will not affect delay performance. There is no distinguishing difference between any option regards arrival delay.

Commercial Airlines – Training costs

Option does not require any re-equipage or upgrade costs for airlines. No training costs required for airlines.

Airport/Air Navigation Service Provider (ANSP) – Infrastructure costs

Option may require re-location and/or addition of Noise Monitoring Terminals.

Airport/ANSP - Deployment costs

There will be considerable costs associated with deployment in terms of operational training and system upgrades which will be quantified in Stage 3. However, there is not expected to be any differences in these costs between the different options.

Safety

There are already PBN to ILS procedures in the UK. No IFP design issues are anticipated with this option.

Although new or revised safety assurances may be needed, an acceptable safety argument is envisaged to be achievable.

Interdependencies, Conflicts & Trade-Offs

Option may result in conflicts/interdependencies with Luton's options.

General Aviation / Commercial Airlines – Fuel Burn

Change in Fuel Burn (compared to the Baseline annual - tonnes) Not able to quantify at this time, owing to uncertainty in new stack locations

Commercial Airlines - Other costs

None identified.

Airport/ANSP - Operational costs

This option is not anticipated to change airport nor ANSP operational costs. Heathrow will continue to require ILS and other ground based infrastructure even with the implementation of PBN arrival procedures.

Option may lead to a change in the number of properties eligible for the noise insulation scheme) which could lead to a change in operational costs for the airport.

Adherence to AMS

Supports the AMS through increased systemisation and meeting the Governments key environmental objectives by utilising PBN. The use of PBN arrivals has been appraised at this stage during periods where the landing rate is less critical. PBN arrivals in a system design might enable simplification, safety, efficiency and resilience enhancements and/or provide respite opportunities.

Outcome of PBN Arrival RWY09R Option O

All 09R PBN arrivals perform worse than the Baseline for noise metrics, since this runway is not routinely used for arrivals today.

Options that perform relatively well (i.e. when compared with each other) have been retained for further development at Stage 3.





PBN Arrivals – RWY 09R Option O (Night)






23:00 - 07:00

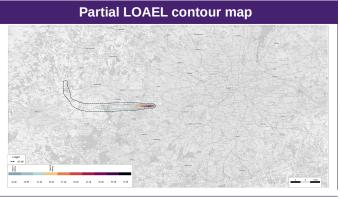
Aircraft Noise Events

Rate	Population experiencing noise events above N60 each day		
Rale	Baseline	Option O	
≥1	0	51,300	
≥ 5	0	0	
≥ 10	0	0	
≥ 20	0	0	
≥ 50	0	0	
≥ 100	0	0	
≥ 200	0	0	



Noise Exposures

		MOISE EX
Population count	Baseline	Option O
Estimated total population above 40 dB L _{Aeq,1.5h}	16,300	23,800
Total population within Partial LOAEL (>45 dB L _{Aeq,1.5h})	5,800	8,100



Change in Noise Exposure	Population experiencing at least 1 dB reduction within partial LOAEL or brought out of partial LOAEL	Population experiencing no change in noise exposure within partial LOAEL	Population experiencing at least 1 dB increase within partial LOAEL or brought into partial LOAEL
Partial LOAEL	(of which 0 brought out of Partial LOAEL by Option)	0	8,100 (of which 2,300 brought into Partial LOAEL by Option)





PBN Arrivals - RWY 09R Option P

Option Description

This option was developed to address a blend of DPs 2, 4, 9 & 10. This option assumes a single PBN arrival track used for all RWY09R arrivals during the 0430-0600 period from BEDEK & BEGTO.



Communities – Noise impact on health & quality of life

Metric	Option Value	Difference to Baseline
Population above Partial LOAEL (daytime, LA _{eq} , 16h)	N/A	N/A
Population above Partial LOAEL (night-time, LA _{eq} , 8h)	8,100	+2,300
Population experiencing at least one event of N65 (daytime)	N/A	N/A
Population experiencing at least one event of N60 (night-time)	52,300	+52,300

Communities - Air Quality

As there is no change to track distribution below 1000ft, there is no effect on Air Quality from this option.

Wider Society - Greenhouse Gas Impact

*	•
Metric	Difference to Baseline
Track Miles of the routes used (nm)	+1

Wider Society - Tranquillity & Biodiversity

Metric	Option Value	Difference to Baseline
Total Area of AONBs/National Parks (NPs) overflown between 0-7000ft once a day on average (night-time)	0km²	No change
Total Area of AONBs/NPs overflown experiencing at least one event of N60 on average (night-time)	0km²	No change
Total Area of Richmond Park overflown between 0-7000ft at least once a day on average (night-time)	0km ²	No change
Number of sites (RAMSAR, SAC, SPA, SSSI) overflown between 0-1640ft which observe a potential change in location overflown	4	+4
Number of sites (RAMSAR, SAC, SPA, SSSI) overflown between 0-3000ft which observe a potential change in location overflown	8	+8

Wider Society - Capacity/Resilience

Arrival throughput not of concern 0430-0600. A single or multiple PBN route could handle the low number of arrivals in this period if required.

There is no distinguishing difference between any option regards arrival throughput. Any aircraft not RNP-AR equipped would have another PBN route to rely on.

Heathrow's capacity for this ACP is limited by the existing 480,000 movement cap.

General Aviation – Access

No additional CAS required.

Option would not facilitate the release of CAS.





General Aviation / Commercial Airlines – Economic impact from increased effective capacity

No economic effect expected on GA operations.

Arrival delay is not an issue during the 0430-0600 period. Use of PBN arrivals during this time would be for noise mitigation purposes only. PBN arrivals in this time will not affect delay performance. There is no distinguishing difference between any option regards arrival delay.

Commercial Airlines – Training costs

Option does not require any re-equipage or upgrade costs for airlines. No training costs required for airlines.

Airport/Air Navigation Service Provider (ANSP) – Infrastructure costs

Option may require re-location and/or addition of Noise Monitoring Terminals.

Airport/ANSP - Deployment costs

There will be considerable costs associated with deployment in terms of operational training and system upgrades which will be quantified in Stage 3. However, there is not expected to be any differences in these costs between the different options.

Safety

There are already PBN to ILS procedures in the UK. No IFP design issues are anticipated with this option.

Although new or revised safety assurances may be needed, an acceptable safety argument is envisaged to be achievable.

Interdependencies, Conflicts & Trade-Offs

Option not expected to interact with other airports' options.

General Aviation / Commercial Airlines – Fuel Burn

Change in Fuel Burn (compared to the Baseline annual - tonnes)

Not able to quantify at this time, owing to uncertainty in new stack locations

Commercial Airlines - Other costs

None identified.

Airport/ANSP - Operational costs

This option is not anticipated to change airport nor ANSP operational costs. Heathrow will continue to require ILS and other ground based infrastructure even with the implementation of PBN arrival procedures.

Option may lead to a change in the number of properties eligible for the noise insulation scheme) which could lead to a change in operational costs for the airport.

Adherence to AMS

Supports the AMS through increased systemisation and meeting the Governments key environmental objectives by utilising PBN. The use of PBN arrivals has been appraised at this stage during periods where the landing rate is less critical. PBN arrivals in a system design might enable simplification, safety, efficiency and resilience enhancements and/or provide respite opportunities.

Outcome of PBN Arrival RWY09R Option P


All 09R PBN arrivals perform worse than the Baseline for noise metrics, since this runway is not routinely used for arrivals today.

Options that perform relatively well (i.e. when compared with each other) have been retained for further development at Stage 3.





PBN Arrivals – RWY 09R Option P (Night)






23:00 - 07:00

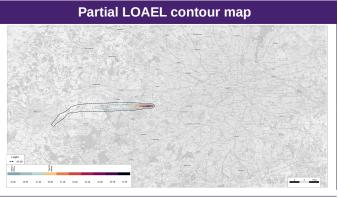
Aircraft Noise Events

Rate	Population experiencing noise events above N60 each day		
Rale	Baseline	Option P	
≥1	0	52,300	
≥ 5	0	0	
≥ 10	0	0	
≥ 20	0	0	
≥ 50	0	0	
≥ 100	0	0	
≥ 200	0	0	



Noise Exposures

		110.00 =
Population count	Baseline	Option P
Estimated total population above 40 dB L _{Aeq,1.5h}	16,300	31,300
Total population within Partial LOAEL (>45 dB L _{Aeq,1.5h})	5,800	8,100



Change in Noise Exposure	Population experiencing at least 1 dB reduction within partial LOAEL or brought out of partial LOAEL	Population experiencing no change in noise exposure within partial LOAEL	Population experiencing at least 1 dB increase within partial LOAEL or brought into partial LOAEL
Partial LOAEL	(of which 0 brought out of Partial LOAEL by Option)	0	8,100 (of which 2,200 brought into Partial LOAEL by Option)





